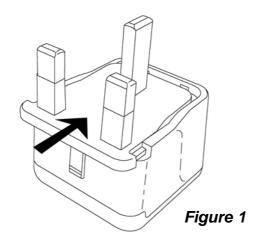


Mains Plug Travel Adapter

- 1. Slide the plug-insert all the way into the master unit (Figure 1)
- 2. Move the sliding lock button into the LOCK position (Figure 2)



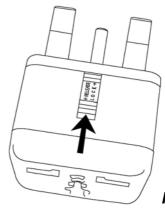



Figure 2



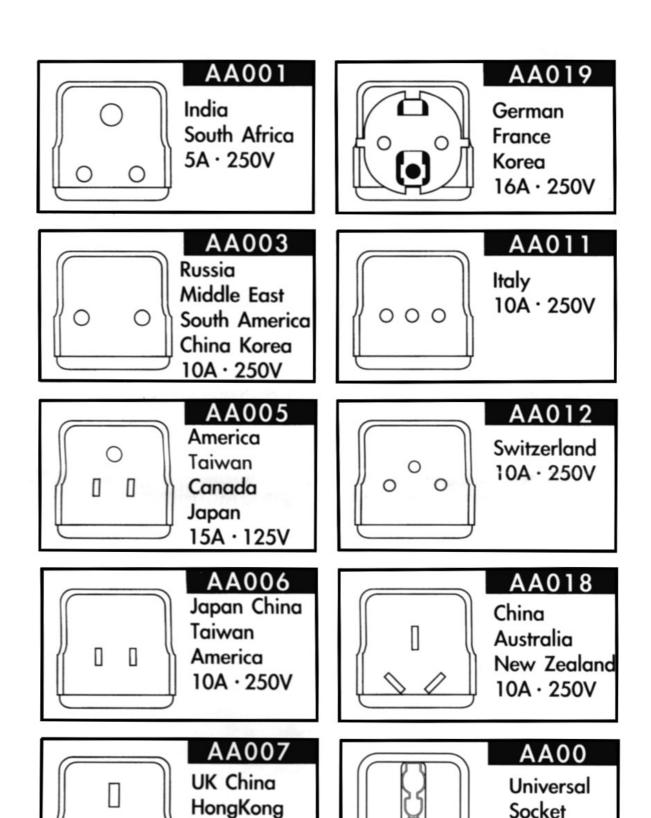
NEVER separately plug a plug-insert into a mains socket!

Always check that the pluginsert is correctly locked into the master unit.

IMPORTANT: This adapter is designed to change the shape of the plug only. It DOES NOT change the voltage! Before use, please ensure your electrical equipment complies with the voltage of the country you are in.

For temporary travel use only; not for permanent use!

Keep out of reach of children!



Singapore 13A · 250V

No. 73013

April 2006

www.lindy.com